



PRODUCT CODES

GJD260 D-TECT 3 IP Motion Detector 10.587GHz UK GJD261 D-TECT 3 IP Motion Detector 10.525GHz GJD262 D-TECT 3 IP Motion Detector 9.9GHz GJD263 D-TECT 3 IP Motion Detector 9.35GHz GJD264 D-TECT 3 IP Motion Detector 10.41GHz

UNIQUE FEATURES

Power over Ethernet

Programmable 30m beam range

Advanced signal processing, quad pyro & optical systems

Direct control of IP cameras

Web browser interface

Robust IP65 zinc metal housing

Direct integration with VMS systems

PIR and microwave detection technologies

END USER BENEFITS

Ability to monitor a large detection area

Exceptional resistance to false alarms

Low maintenance & cost efficient

User-friendly, intuitive and quick online access

Suitable for adverse weather conditions

Easy to setup and service

Remote IP setup and diagnostics

D-TECT3 IP Motion Detector

The D-TECT 3 IP is an internet protocol connected dual tech detector that combines advanced signal processing and unique optical systems. The detection beam range can be programmed up to 30 metres. avoiding boundary overspill and making it particularly effective for perimeter detection.

Using Power over Ethernet and IP communication, the D-TECT 3 IP supports direct integration with all the major* VMS and camera systems on the market, while keeping the installation just as easy as setting up an IP camera.

Integrations:

GJD's D-TECT IP enabled sensors seamlessly integrate with advanced security and home automation integrations.













































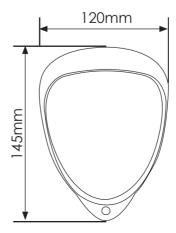


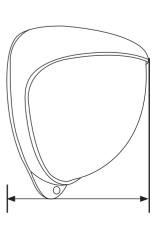




We are continuously testing and updating our integration, so if you miss your favorite VMS or camera please email info@gjd.co.uk

DIMENSIONS



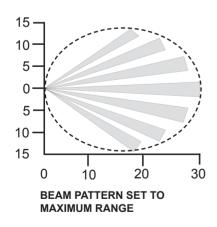


TECHNICAL SPECIFICATIONS

ACCESSORIES		
GJD304	Conduit Adaptor	
GJD305	Pole Mount Bracket	
GJD308	"D-Guard" Cage	
GJD380	Walk Tester	

RANGE	Up to 30m programmable
COVERAGE	10° - 70° detection angle, 30m x 30m max
ADJUSTMENT	180° pan + 90° tilt, with visual pan & tilt alignment markers
MOUNTING HEIGHT	Optimum 3m
FRESNEL LENS	12 zones for each pyro pair
CUSTOMISED OPTICS	Double silicon shielded quad element eliminates 50,000 Lux of white light
NETWORK ALARMS	User configurable HTTP web requests, XML and raw TCP socket support. Direct integration for all major VMS software
OUTPUTS	2 x volt-free, silent solid state magnetically immune, programmable trigger options
POWER SUPPLY	Power over Ethernet (48V DC)
POWER CONSUMPTION	Max 3.8W, PoE class 1
ETHERNET STANDARD	Ethernet IEEE 802.3af, TCP/IP
USER INTERFACE	Web browser user interface. No software or installation needed
PULSE COUNT	1,2,3
WALK TEST	Output test mode with LED indication
OPERATING TEMP	-20°C to +55°C conformally coated electronics for increased stability
TEMP. COMPENSATION	Digital sensitivity adjustment
TIMER OPTIONS	Up to 120 seconds
LIGHT SENSING	Dusk (2 Lux) to 24 hour
HOUSING	High impact zinc alloy
PROTECTION RATING	Minimum IP65
DIMENSIONS	145 x 120 x 115mm
WEIGHT	692g

BEAM PATTERNS



MULTI-BEAM OPTIMUM

HEIGHT 3 METRES
RANGE MAXIMUM
MODULE TILT 0 DEGREE

PET IMMUNITY

HEIGHT 1.5 METRES
RANGE MAXIMUM
MODULE TILT -2 DEGREE

CURTAIN COVERAGE

HEIGHT 6 METRES
RANGE MAXIMUM
MODULE TILT 45 DEGREE



